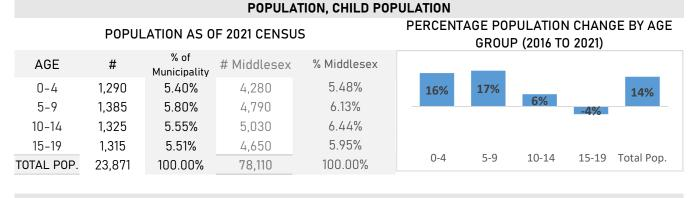
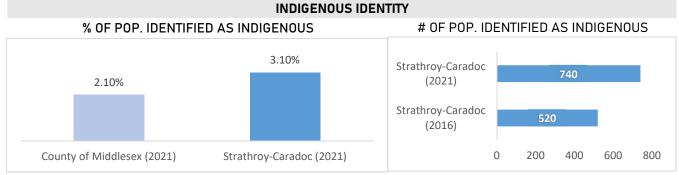
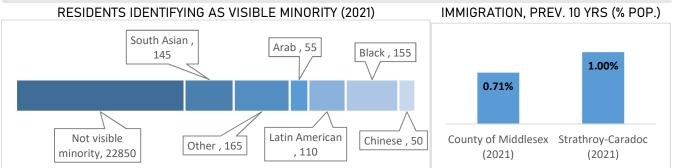
Strathroy-Caradoc (2021)

DEMOGRAPHICS

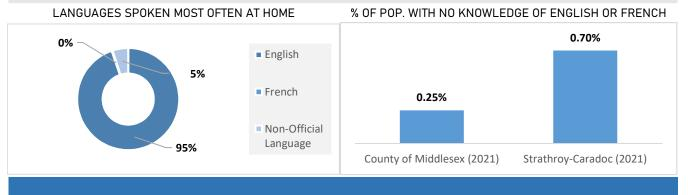




IMMIGRATION AND DIVERSITY



LANGUAGE

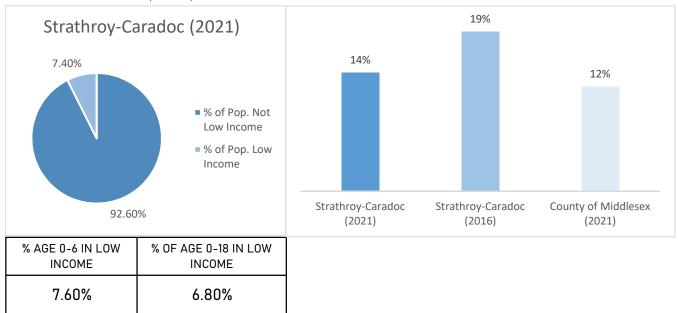


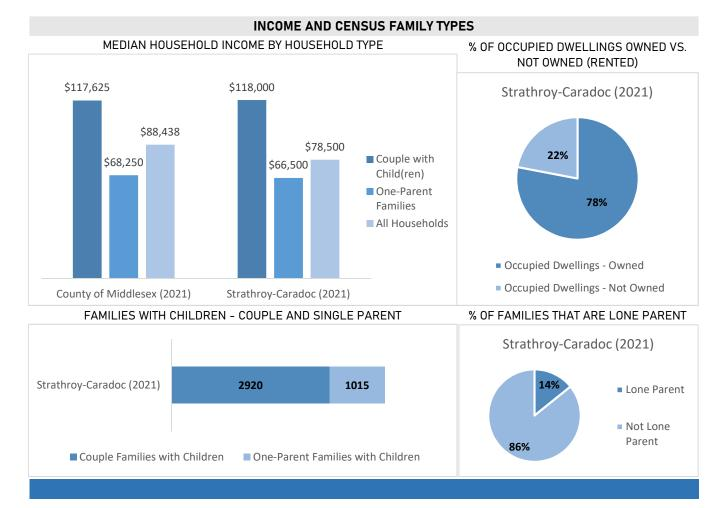
INCOME AND HOUSEHOLD CHARACTERISTICS

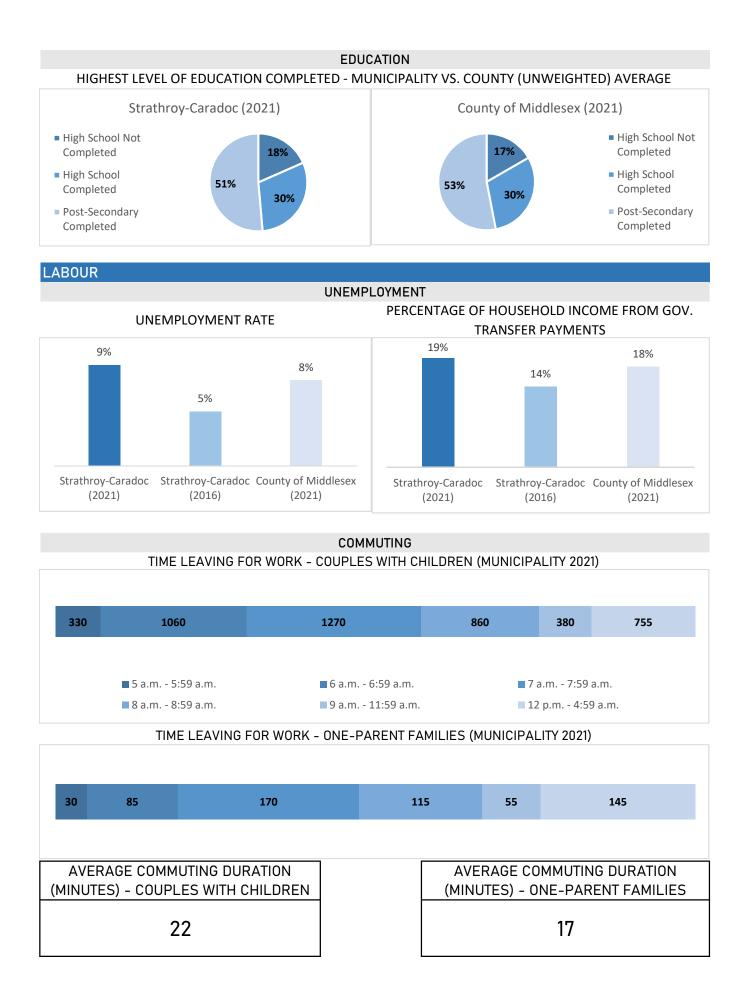
INCOME INEQUALITY

INCOME AFTER TAX (LIM-AT) MEASURE

% POP. LIVING IN LOW INCOME, BASED ON LOW- % OF HOUSEHOLDS SPENDING 30% OR MORE OF HOUSEHOLD INCOME ON HOUSING







DIRECTED GROWTH PLAN CALCULATION

INDICATOR	PRESENCE	RANKING (OF 8)
INCREMENTAL 0-4 YR SPACES REQUIRED (37% BENCHMARK)	349	1
% FRENCH MOST SPOKEN AT HOME	0.10%	4
INDIGENOUS IDENTITY %	3.10%	2
% NO ENGLISH OR FRENCH	0.70%	1
% 2011-2021 IMMIGRATION	1.00%	2
FC PRIORITY SCORE	14	2
OVERALL RANKING		1
Lower rankings (1) indicate a greater presence of priority indicators		
<i>Rankings are calculated in comparison to the other 7 municipalities in the County of Middlesex</i>		