# Southwest Middlesex (2021)

Including the Village of Newbury, situated within Southwest Middlesex


DEMOGRAPHICS

DODULI ATION AC OF 2021 CENCUS

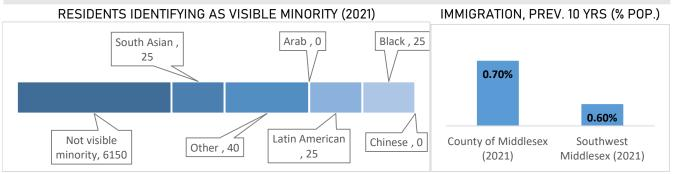
### POPULATION, CHILD POPULATION

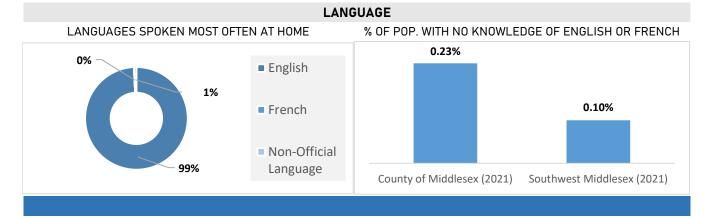
PERCENTAGE POPULATION CHANGE BY AGE

PUPULATION AS OF 2021 CENSUS					GROUP (2016 TO 2021)				
AGE	#	% of Municipality	# Middlesex	% Middlesex					
0-4	330	5.19%	4,280	5.48%			16%		
5-9	365	5.74%	4,790	6.13%	-0%	0%		0%	3%
10-14	400	6.29%	5,030	6.44%					
15-19	335	5.27%	4,650	5.95%	0.4	5.0	10.14	45 40	Tatal Day
TOTAL POP.	6,359	100.00%	78,110	100.00%	0-4	5-9	10-14	15-19	Total Pop.



IMMIGRATION AND DIVERSITY



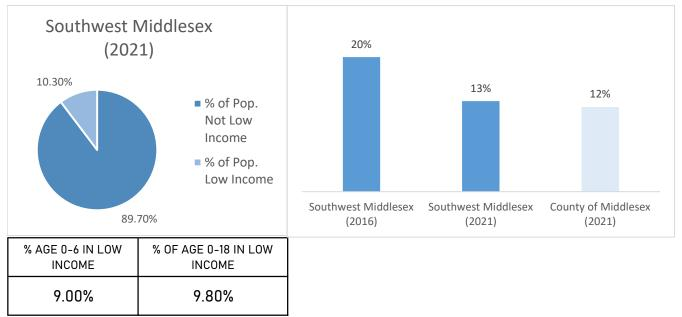


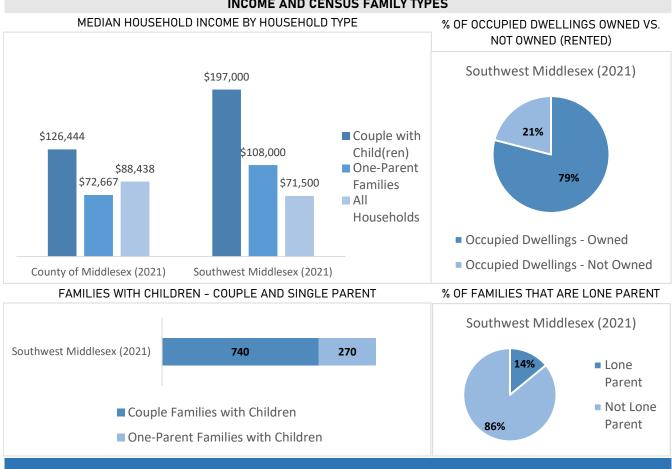
## **INCOME AND HOUSEHOLD CHARACTERISTICS**

#### **INCOME INEQUALITY**

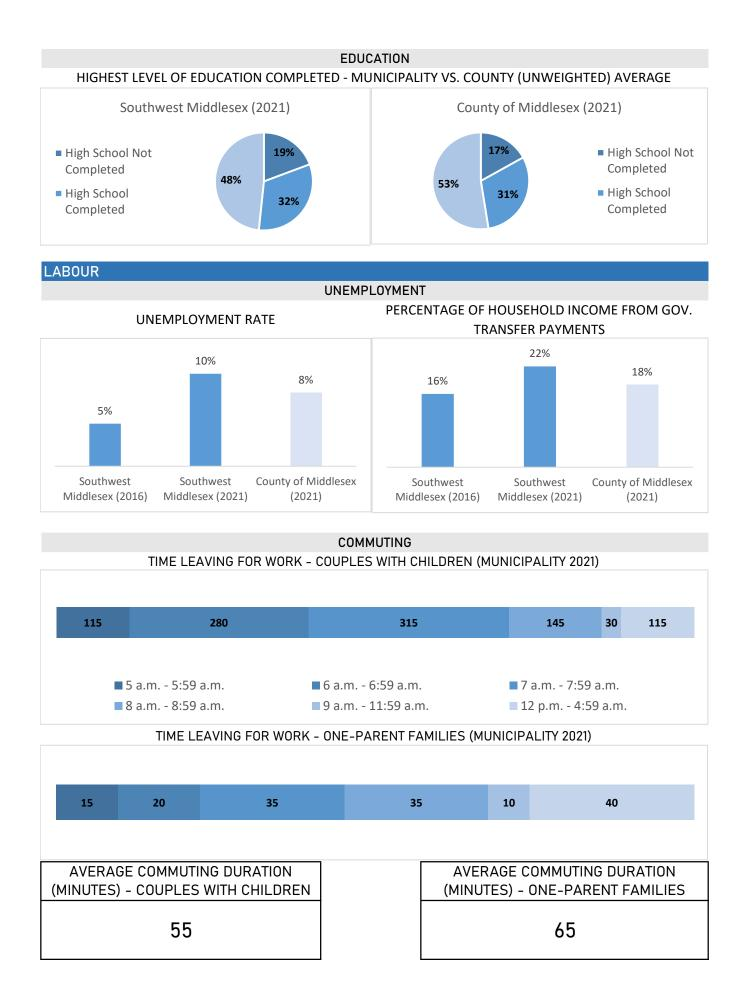
INCOME AFTER TAX (LIM-AT) MEASURE

% POP. LIVING IN LOW INCOME, BASED ON LOW- % OF HOUSEHOLDS SPENDING 30% OR MORE OF HOUSEHOLD INCOME ON HOUSING





#### **INCOME AND CENSUS FAMILY TYPES**



# DIRECTED GROWTH PLAN CALCULATION

INDICATOR	PRESENCE	RANKING (OF 8)				
INCREMENTAL 0-4 YR SPACES REQUIRED (37% BENCHMARK)	34	6				
% FRENCH MOST SPOKEN AT HOME	0.08%	4				
INDIGENOUS IDENTITY %	3.90%	1				
% NO ENGLISH OR FRENCH	0.10%	5				
% 2011-2021 IMMIGRATION	0.60%	6				
FC PRIORITY SCORE	14	2				
OVERALL RANKIN	2					
Lower rankings (1) indicate a greater presence of priority indicators						
<i>Rankings are calculated in comparison to the other 7 municipalities in the County of Middlesex</i>						