Middlesex Centre (2021)

DEMOGRAPHICS

County of Middlesex (2021)

POPULATION, CHILD POPULATION

PERCENTAGE POPULATION CHANGE BY AGE GROUP (2016 TO 2021)

14%

10-14

0

100


200

300

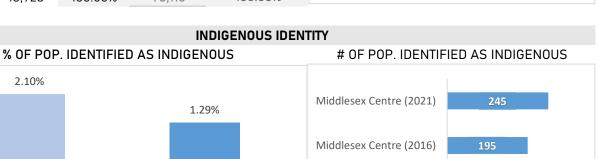
10%

10%

15-19 Total Pop.



POPULATION AS OF 2021 CENSUS



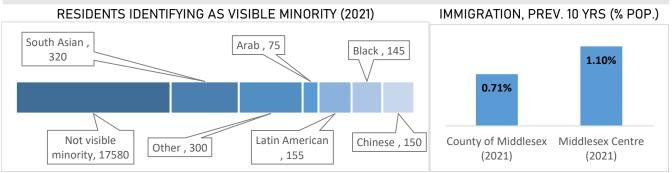
11%

0-4

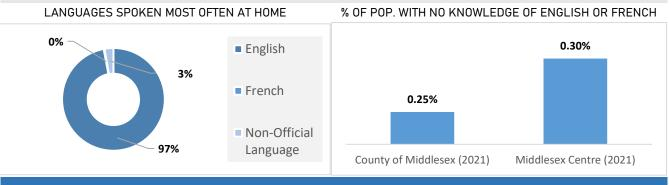
5-9

IMMIGRATION AND DIVERSITY

Middlesex Centre (2021)



LANGUAGE

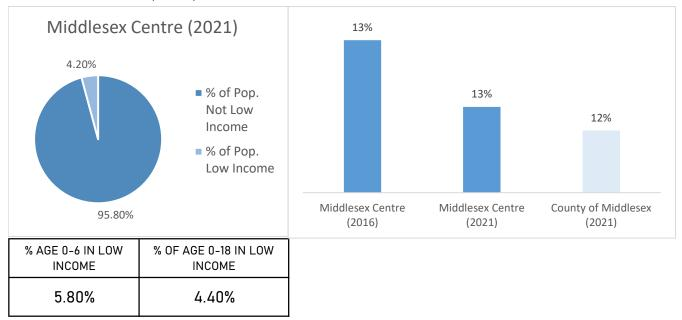


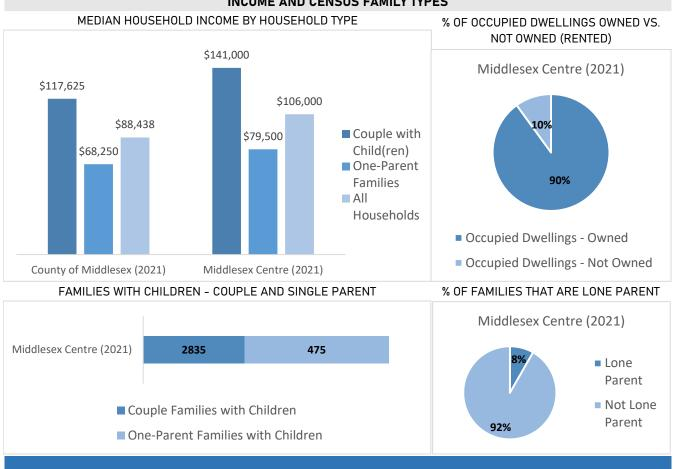
INCOME AND HOUSEHOLD CHARACTERISTICS

INCOME INEQUALITY

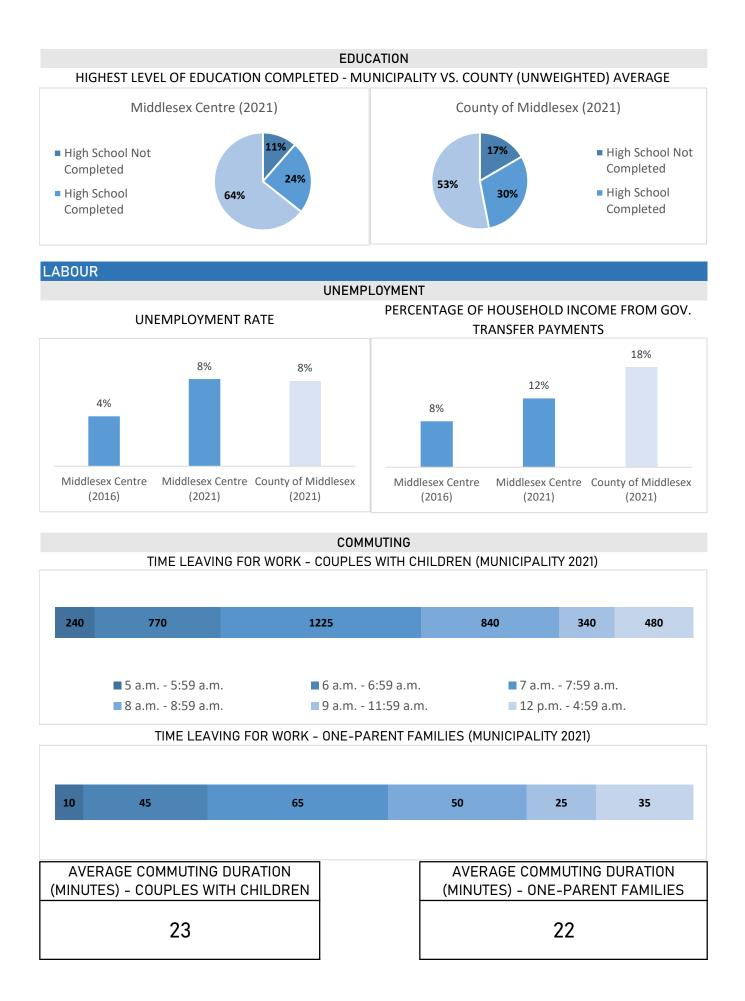
INCOME AFTER TAX (LIM-AT) MEASURE

% POP. LIVING IN LOW INCOME, BASED ON LOW- % OF HOUSEHOLDS SPENDING 30% OR MORE OF HOUSEHOLD INCOME ON HOUSING





INCOME AND CENSUS FAMILY TYPES



DIRECTED GROWTH PLAN CALCULATION

INDICATOR	PRESENCE	RANKING (OF 8)
INCREMENTAL 0-4 YR SPACES REQUIRED (37% BENCHMARK)	-77	7
% FRENCH MOST SPOKEN AT HOME	0.24%	1
INDIGENOUS IDENTITY %	1.29%	5
% NO ENGLISH OR FRENCH	0.30%	3
% 2011-2021 IMMIGRATION	1.10%	1
FC PRIORITY SCORE	20	6
OVERALL RANKING		4
Lower rankings (1) indicate a greater presence of priority indicators		
<i>Rankings are calculated in comparison to the other 7 municipalities in the County of Middlesex</i>		